



# **K40**

# DA R40 180

Specifically made for the aluminium market, this hinge adapts perfectly to all kinds of swing doors with R40 profile. This is possible thanks to the specific design of each of its blades, which facilitates its fitting within the profile itself, achieving an almost perfect functioning.

4 cm

4 cm

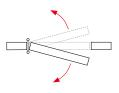
Proper installation of 2 and 3 hinges

4 cm

5cm

4 cm

 $\bigcirc$ 



3-points

adjusting cap

Tension

## **Outside** materials

ALUM

- blade: anodized aluminum
- adjustable cap: chromed or painted zamac
- washers: polyamide

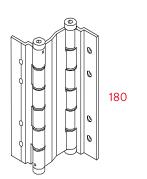
### Inside materials

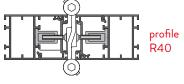
- inner axle: stainless steel AISI 304 - inner spring: steel blades set with protective grease

### Performance

- application: suitable for indoor/ outdoor installation
- automatic return: yes
- adjustable return power: yes
- maximum door opening: 180°
- working cycles: up to 500.000

# **DA R40** 180





It includes mounting parts

